Shall we involve this field?

New Sub-Committee proposal for Organs model

Makoto Ohta, Institute of Fluid Science, Tohoku Univ.

Kiyoyuki Chinzei, AIST

Juli Yamashita AIST

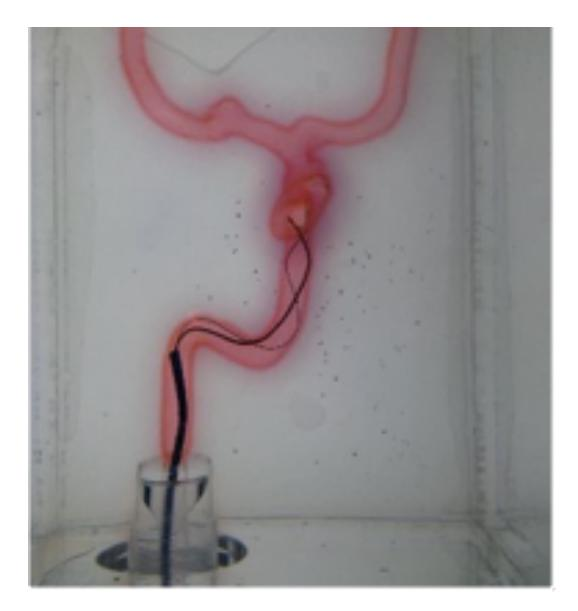
Sadami Tsutsumi, Kanazawa Institute University

Organs model

Organs models have been used as performing medical devices



bone model

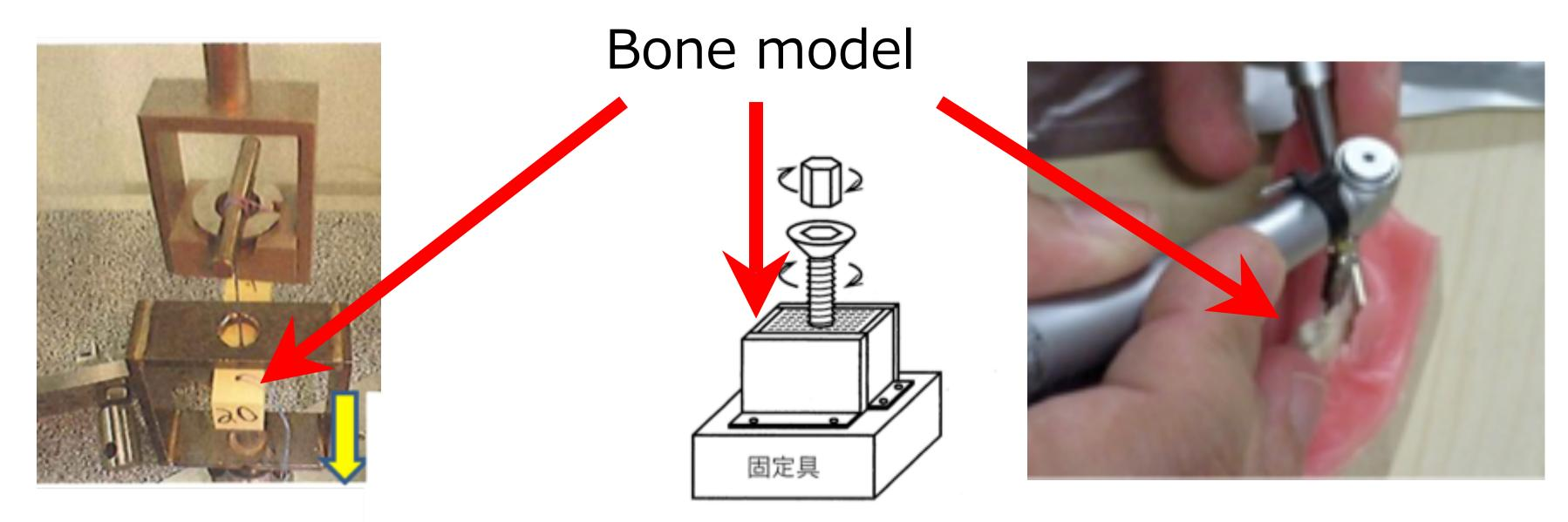


artery model

Bone model: SC 5 WG1, Material test of Bone model

Bone model: Similar mechanical properties to bone

Used for evaluation of medical device



Bone screw pull-out test

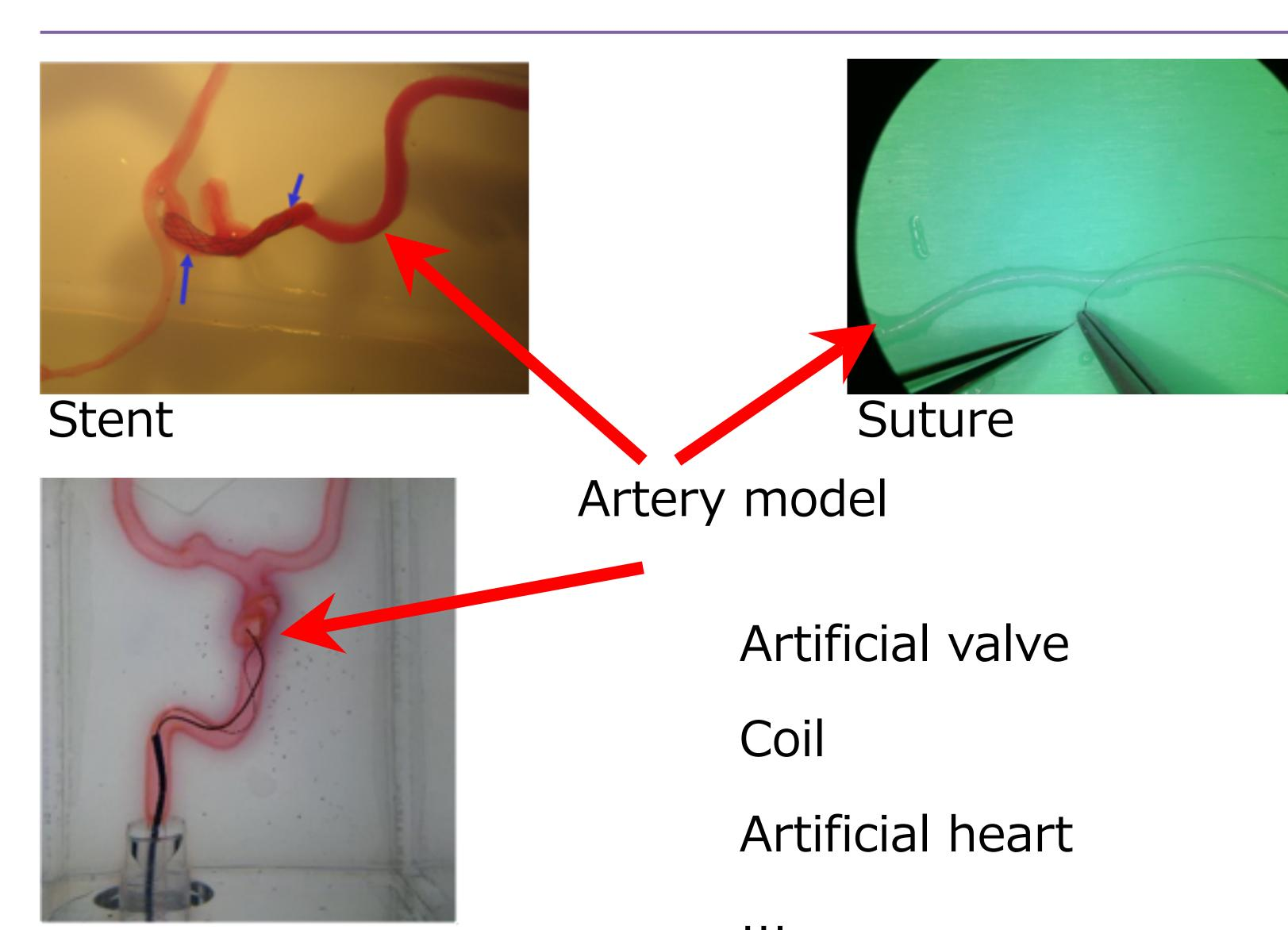
Bone screw torque test

ASTM F1839

JIS T311

Artificial organs, bone fixation, bone drill, bone saw...

Soft tissue model to evaluate medical devices



Catheter

Organ models affect many fields.



evaluation of robot surgery

Evaluation of medical devices



preoperative procedure rehearsal

Skill evaluation and education for operation

informed consent



Organ's model



Standardization of organ model based on V and V

Until now: each model for each medical device (and few..)

3D printing can make many models

From now: Establish a concept of model to maintain the quality of medical device

- 1. Establishment of Biofidelity
- 2. Establishment of V and V
- 3. Evaluation axis and the axis range

Thank you for your kind attentions

Any questions?